

COUNTY OF MONTEREY

Monterey County Board of Supervisors

District 1, Supervisor

District 2, Supervisor

District 3, Supervisor

District 4, Supervisor

District 5, Supervisor

Luis A. Alejo (Vice Chair)

John M. Phillips

Chris Lopez

Wendy R. Askew

Mary L. Adams (Chair)

Mission Statement

"The Mission of Monterey County is to Excel at providing Quality Services for the benefit of all Monterey County residents while developing, maintaining, and enhancing the resources of the region."

Monterey County Strategic Initiatives

Economic Development

"Enhance the well-being & prosperity of Monterey County Residents"

Through collaboration, strengthen economic development to ensure a diversified and healthy economy.

Administration

"Efficient & Effective Government Operations"

Promote an organization that practices efficient and effective resource management and is recognized for responsiveness, strong customer orientation, accountability and transparency.

Health & Human Services

"Health & Wellness for Monterey County Residents"

Improve health and quality of life through County supported policies, programs, and services; promoting access to equitable opportunities for healthy choices and healthy environments in collaboration with communities.

Infrastructure

"Meeting our Facilities, Water, Technology & Transportation Needs"

Plan and develop a sustainable, physical infrastructure that improves the quality of life for County residents and supports economic development results.

Public Safety

"Creating Safe Communities"

Create a safe environment for people to achieve their potential, leading businesses and communities to thrive and grow while reducing violent crime.

Adopted Budget Summary

The Budget-in-Brief summarizes Monterey County's Fiscal Year (FY) 2022-23 budget plan by highlighting key budget features and presenting an overview of County revenues and expenses. The County's fiscal year runs from July 1, 2022 to June 30, 2023.

The Fiscal Year Adopted Budget for all funds governed by the Board of Supervisors, the Board of Supervisors Acting as the Board of Directors of individual Special Districts and Successor Agencies totals \$1,854,555,760 and includes 5,736.70 full-time equivalent (FTE) positions.

County Budget					
	FY 2021-22	FY 2022-23	% Change		
Adopted Budget	\$ 1.67 billion	\$ 1.85 billion	11 %		
FTE Positions	5,517	5,737	4%		
Figures do not include Water Resources Agency					

County Budget Funding Sources				
Taxes	\$	271,128,186		
License & Permits	\$	23,098,250		
Fines, Forfeits, & Penalties	\$	13,789,936		
Revenue from Money & Property	\$	41,389,911		
Intergovernmental Revenue	\$	736,034,630		
Charges for Current Services	\$	443,322,088		
Miscellaneous Revenue	\$	19,929,526		
Other Financing Sources	\$	243,298,672		
	Total: \$	1,791,991,199		

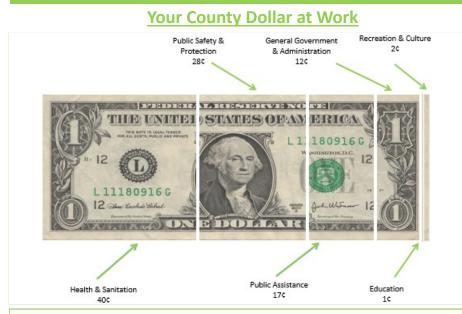
Additional Resources

The County's Budget and Analysis Division publishes the Recommended and Adopted Budget to share information on how taxpayer money is collected and spent. The public can view detailed revenue and expenditure history including fund, department, expense and revenue type.

https://www.co.monterey.ca.us/government/departments-a-h/ administrative-office/budget-analysis

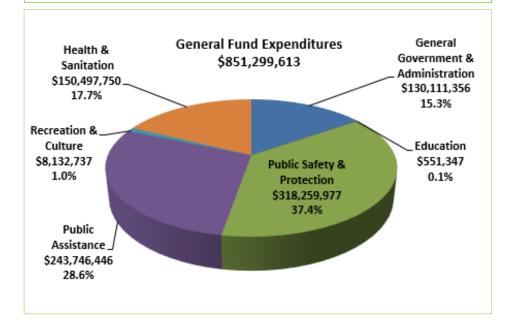
https://www.co.monterey.ca.us/government/departments-a-h/ auditor-controller/publications/current-past-publications

County Expenditures by Department & Function					
General Government & Administration					
Assessor/County Clerk	\$	11,030,862			
Auditor-Controller	\$	17,886,194			
Board of Supervisors	\$	4,795,331			
Clerk of the Board	\$	1,155,754			
County Administrative Office (CAO)	\$ \$ \$ \$ \$	103,774,781			
County Counsel	\$	49,610,731			
Elections	\$	5,523,076			
Civil Rights Office	\$	381,261			
Human Resources	\$	15,957,843			
Information Technology	\$ \$	(680,701)			
Treasurer Tax Collector	\$	9,514,514			
Education					
Library	\$	13,138,848			
Cooperative Extension	\$	551,347			
Public Assistance					
Social & Employment Services	\$	313,536,821			
CAO - Workforce Development	\$	8,681,924			
Public Safety & Protection					
Agricultural Commissioner	\$	13,038,300			
Emergency Communications	\$	16,051,469			
Probation	\$	96,387,828			
Sheriff/Coroner	\$	147,522,447			
Child Support Services	\$	11,646,776			
District Attorney	\$	40,077,453			
CAO - Housing & Economic Development	\$ \$ \$ \$ \$	1,028,523			
Public Defender	\$	19,146,126			
Housing & Community Development	\$	29,990,562			
Public Works, Facilities & Parks (PWFP)	\$	147,359,045			
Health & Sanitation					
Health	\$	355,340,057			
Natividad Medical Center	\$	391,221,605			
Recreation & Culture					
PWFP - Parks	\$	7,903,388			
PWFP - Lakes	\$	4,193,603			
PWFP - Laguna Seca Track	\$ \$ \$	18,560,643			
PWFP - Rifle Range	\$	229,349			
Total:	\$	1,854,555,760			



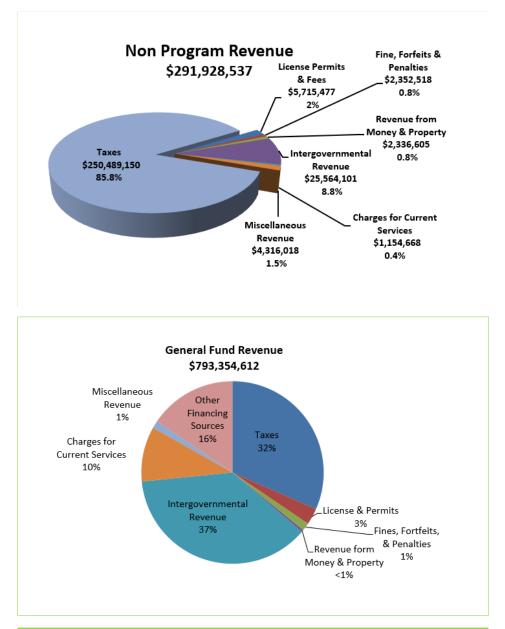
General Fund Summary

The General Fund is the County's largest fund supporting basic governmental functions related to Public Safety & Protection, General Government & Administration, Recreation & Cultural Services, Health & Sanitation, Public Assistance, and Education. The FY 2022-23 General Fund Adopted Budget includes \$851,299,613 in appropriations matched by revenues in the amount of \$793,354,612 and use of fund balance of \$57,945,001.



Non-Program Revenue

General Fund revenue is composed of program & non-program revenue. Program revenue is designated and/or statutorily required for specific programs, while non-program revenues are the County's discretionary funds, critical in addressing local priorities, and providing matching funds to leverage Federal & State monies to meet maintenance of effort requirements.



General Fund Expenditures by Departn	nent	& Function		
General Government & Administration				
Assessor/County Clerk	\$	10,630,862		
Auditor-Controller	\$	1,907,669		
Board of Supervisors	\$	4,795,331		
Clerk of the Board	\$	1,155,754		
County Administrative Office (CAO)	\$	93,654,064		
County Counsel	\$	1,759,120		
Elections	\$	5,523,076		
Civil Rights Office	\$	381,261		
Human Resources	\$ \$ \$	1,470,406		
Information Technology	\$	(680,701)		
Treasurer Tax Collector	\$	9,514,514		
Education				
Cooperative Extension	\$	551,347		
Public Assistance				
Social & Employment Services	\$	243,746,446		
Public Safety & Protection	า			
Agricultural Commissioner	\$	13,038,300		
Probation	\$	64,139,321		
Sheriff/Coroner	\$	140,804,447		
Child Support Services	\$	11,646,776		
District Attorney	\$ \$	39,246,040		
CAO - Housing & Economic Development		1,028,523		
Public Defender	\$ \$	18,449,637		
Housing & Community Development		19,500,366		
Public Works, Facilities & Parks (PWFP)	\$	10,406,567		
Health & Sanitation				
Health	\$	150,497,750		
Recreation & Culture				
CAO - Rifle Range	\$	229,349		
PWFP - Parks	\$	7,903,388		
Total:	\$	851,299,613		

County Administrative Office

Charles J. McKee, County Administrative Officer

Dewayne Woods, Assistant County Administrative Officer

Budget & Analysis Division

Ezequiel Vega, Budget Director

Raquel Escorcia, Administrative Analyst

Veronica Fernandez, Administrative Analyst

Bella Lesik, Administrative Analyst

Juan Pablo Lopez, Administrative Analyst

Lucila Sanchez, Administrative Analyst

Rocio Quezada, Administrative Secretary Confidential

<u>Awards</u>

Ð

GOVERNMENT FINANCE OFFICERS ASSOCIATION Distinguished Budget Presentation Award PRESENTED TO County of Monterey California Bur the Theoriem Baginning July 1, 2021 Chemitigate P. Morviel

The Government Finance Officers Association of the United States and Canada (GFOA) presented an award for Distinguished Budget Presentation to the County of Monterey, California for the annual budget for the fiscal year beginning July 1, 2021. In order to receive this award, a government unit must publish a budget document that meets program criteria as a policy document, as an operational guide, as a financial plan and as a communication device.

Executive Director

This award is valid for a period of one year. The County believes that our current budget continues to conform to program requirements, and are submitting to GFOA to determine its eligibility for another award.