

Proposed and Updated 2019 Reservoir Release Schedule

Month	Combined Releases (cfs)	Nacimiento Releases (cfs)	San Antonio Releases (cfs)	Nacimiento Elevation (ft)	San Antonio Elevation (ft)
Jan	70	60	10	704.4	684.6
Feb	78	68	10	740.8	697.0
Mar	81 (79)	71 (69)	10	777.9	722.5
Apr	231 (298)	221 (288)	10	790.5 (790.1)	731.1 (730.5)
May	394 (555)	378 (545)	17 (10)	789.2 (786.3)	732.6 (730.0)
Jun	482 (625)	472 (615)	10 (10)	785.2 (778.6)	733.1 (729.3)
Jul	595 (690)	538 (458)	58 (232)	779.5 (769.4)	732.8 (728.5)
Aug	666 (726)	656 (424)	10 (302)	771.6 (761.2)	730.8 (722.4)
Sep	664	385	279	760.6 (752.9)	730.0 (713.9)
Oct	70	60	10	753.4 (744.9)	723.4 (704.9)
Nov	70	60	10	751.5 (742.7)	722.7 (704.2)
Dec	70	60	10	750.0 (741.0)	722.3 (703.6)
Jan				748.6 (739.5)	721.9 (703.2)





Report Regarding Unauthorized Development, Pollution, and Debris In And Around Nacimiento Reservoir



Boat Dock Survey 2019



Statistics

- Survey on May 21-22. Visited 345 Docks
- Reservoir Elevation 786 ft.
- 58 Docks Unregistered/Could Not Determine Registration Status
- 78 Citations Issued (numbers illegible, maintenance required, garbage on dock, faulty flotation
- 136/345 = 39% Non-compliant



Boat Docks
























































Garbage

























Earthwork



















Pipes






















Ramps & Stairs









































Walls





















Questions?

